

GOVERNMENT OF KARNATAKA

DEPARTMENT OF HEALTH & FAMILY WELFARE

COVID-19

MEDIA BULLETIN

DATE: 26.01.2023

The first case of Corona Virus infection, which has caused a pandemic resulting in catastrophic health implications and human miseries throughout the globe, was detected in state on 08.03.2020. It was a case of international traveler returning to Bengaluru Urban.

A robust surveillance system with elaborate contingency plan is in place for limiting the spread of the disease.

In the fight against COVID-19 pandemic an effective intervention in the form of COVID vaccination has been implemented in Karnataka since January 16th 2021 as per Government of India operational guidelines.

The state is addressing the ongoing challenge of COVID 19 through the 5 pillars of Management i.e., "Test- Track- Treat- Vaccinate and Adherence to COVID Appropriate Behaviour".

| 1 | Today's Discharges | 7 |
|----|---|----------|
| 2 | Total Discharges | 4032312 |
| 3 | Today's Tests Conducted | 10625 |
| 4 | Total Tests Conducted | 69981285 |
| 5 | New Cases Reported Today (25.01.2023, 00:00 to 23:59) | 18 |
| 6 | Total Active Cases | 175 |
| 7 | Today's Deaths Reported | 0 |
| 8 | Total Covid Deaths | 40267 |
| 9 | Total Positive Cases | 4072796 |
| 10 | Positivity Rate for the day (25.01.2023, 00:00 to 23:59) | 0.16% |
| 11 | Weekly Total Positivity Rate [#] | 0.31% |
| 12 | Case Fatality Rate (CFR) for the day (25.01.2023, 00:00 to 23:59) | 0.00 |
| 13 | Weekly Case Fatality Rate [#] | 0.00 |

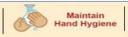
From 20-01-2023 to 26-01-2023

| | | CUMULATIVE | | | | | | |
|-----------|--------------|-----------------------|------------------|---------------------|-------------------|---------------------|--------------------------|---------------------|
| SI. No | Intl Airport | No of Intl flights | No of passengers | Passenger tested | Result Recived | Positive Reports | Positive (Jan - 2023) | Positive since 2020 |
| 1 | Bengaluru | 32 | 4990 | 124 | 119 | 0 | 13 | 3611 |
| 2 | Managaluru | 5 | 723 | 17 | 0 | 0 | 0 | 678 |

| | Particulars | Cumulative |
|---|--|------------|
| Α | Total Passengers screened at Air ports | 2277908 |
| В | Total Passengers tested at Airports | 71017 |









| Source: CoWIN Portal district wise report | | | | | | | | | |
|---|------------------------|---------------------------------------|--|--|--|--|--|--|--|
| | Day 740 (till 3:30 PM) | Cumulative (16.01.2021 to 26.01.2023) | | | | | | | |
| Achievement of HCW 1st dose | 1 | 766641 | | | | | | | |
| Achievement of HCW 2nd dose | 5 | 767057 | | | | | | | |
| Achievement of HCW Precaution Dose | 35 | 541853 | | | | | | | |
| Achievement of FLW 1st dose | 1 | 946392 | | | | | | | |
| Achievement of FLW 2nd dose | 1 | 949515 | | | | | | | |
| Achievement of FLW Precaution Dose | 134 | 608049 | | | | | | | |
| Achievement of 12-14 years 1st dose | 4 | 2325007 | | | | | | | |
| Achievement of 12-14 years 2nd dose | 11 | 2150309 | | | | | | | |
| Achievement of 15-17 years 1st dose | 11 | 2816274 | | | | | | | |
| Achievement of 15-17 years 2nd dose | 73 | 2718736 | | | | | | | |
| Achievement of 18-44 years 1st dose | 67 | 29394050 | | | | | | | |
| Achievement of 18-44 years 2nd dose | 308 | 29563479 | | | | | | | |
| Achievement of 44-59yrs 1st dose | 17 | 11600878 | | | | | | | |
| Achievement of 44-59yrs 2nd dose | 33 | 11774191 | | | | | | | |
| Achievement of above 60 years 1st dose | 5 | 7321326 | | | | | | | |
| Achievement of above 60 years 2nd dose | 41 | 7449587 | | | | | | | |
| Achievement of 18+ years Precaution Dose | 4751 | 6531132 | | | | | | | |
| Achievement of 60+ years Precaution Dose | 329 | 3687866 | | | | | | | |
| Achievement of > 45 years 1st dose | 22 | 18922204 | | | | | | | |
| Achievement of > 45 years 2nd dose | 74 | 19223778 | | | | | | | |
| Total 1st dose administered | 106 | 55170568 | | | | | | | |
| Total 2nd dose administered | 472 | 55372874 | | | | | | | |
| Total Precaution Doses administered | 5249 | 11368900 | | | | | | | |
| Total Achievement | 5827 | 121912342 | | | | | | | |
| Severe AEFIs | 0 | 2 | | | | | | | |
| Serious AEFIs | 0 | 23 | | | | | | | |

LABORATORY DATA

Test done details -25-01-2023

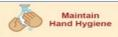
| Date | Rapid Antigen Detection Test | RT PCR & Other methods | Total Test | | |
|---|------------------------------|---------------------------|------------|--|--|
| Today | 3330 | 7295 | 10625 | | |
| Cumulative Total (For 2023 till today) | 84467 | 166270 | 250737 | | |
| Cumulative Total (For 2022) | 3165442 | 9977684 | 13143126 | | |
| Cumulative Total (For year 2021) | 6954678 | 35436679 | 42391357 | | |
| Cumulative Total (for year 2020) | 3726803 | 10469262 | 14196065 | | |
| Cumulative Total (Tilldate) | 13931390 | 56049895 | 69981285 | | |

| | Genome Sequencing COVID -19 Variants identified till date. | | | | | | | | | | | |
|-----|--|--------------------------------|--------------|-----------------|-----------------------|-----------------|----------------|-----------------|----------------|--|--|--|
| SI. | | March 20 | 21- Dec-2021 | Jan-2022 | 2- Oct-2022 | Nove & D | December -2022 | Grand Total | | | | |
| No. | VoC/VoI | VOC % reported contribution | | VOC reported | % contributio n | VOC reported | % contribution | VOC reported | % contribution | | | |
| 1 | Alpha | 156 | 3.50% | - | - | - | | 156 | 0.80% | | | |
| 2 | Beta | 8 | 0.20% | - | - | - | | 8 | 0.04% | | | |
| 3 | Delta & its Sublineages | 4027 | 90.70% | 599 | 4.20% | 0 | 0.00% | 4626 | 23.94% | | | |
| 4 | Others (ETA/kappa/ pango) | 184 | 4.10% | 683 | 4.80% | 278 | 37.30% | 1145 | 5.92% | | | |
| 5 | Omicron of Which | 66 | 1.50% | 12852 | 90.90% | 467 | 62.60% | 13385 | 69.28% | | | |
| 5a | BA 1.1.529 | 62 | 93.90.% | 1808 | 14.00% | 1 | 0.21% | 1871 | 13.97% | | | |
| 5b | BA1 | 4 | 6.10% | 132 | 1.00% | 0 | 0.00% | 136 | 1.00% | | | |
| 5c | BA2 | - | | 9681 | 75.30% | 223 | 47.70% | 9904 | 73.90% | | | |
| 5d | BA3 | - | - | 19 | 0.14% | 0 | 0.00% | 19 | 0.14% | | | |
| 5e | BA4 | • | - | 102 | 0.79% | 0 | 0.00% | 102 | 0.76% | | | |
| 5F | BA5 | - | - | 1110 | 8.60% | 22 | 4.71% | 1132 | 8.45% | | | |
| | (i) XBB | | | | | 221 | 47.30% | 221 | 1.65% | | | |
| | Total | 4441 | | 14134 | | 745 | | 19320 | | | | |

^{*}Data received from SSU.









Programmatic Updates

Mental Health Counselling Data (held on 25.01.2023)

| No of patients counselled | Cumulative No of patients counselled |
|---------------------------|--------------------------------------|
| 12 | 2807647 |

| 1 | Karnataka has operationalised State Control Room & District Control Room for real time monitoring, address COWIN portal issues, AEFI queries and media scanning. |
|----|--|
| 02 | "Corona Watch" Mobile AP-P- can be downloaded from https://covid19.karnataka.gov. in In this app you can see |
| | the spots visited by Positive Patients up to 14 days Prior to testing Positive. Also, it shows the nearest First |
| | Respondent Hospitals and Helpline numbers. |
| 03 | During the COVID-19 lockdown period, for assisting public on fever, cold, cough & respiratory Problems |
| | a unique helpline Number 14410 called "Apthamitra" has been started by Government of Karnataka. 210 lines |
| | have been reserved for receiving calls of COVID-19. |
| 04 | To know the Result of the Covid test using SRF ID, please followthe link- |
| | https://www.covidwar.karnataka.gov.in/service1 |

Appeal to Public: Any individual who has been in personal contact with COVID-19 infected person must remain in Home Isolation irrespective of having any symptoms or not. Also, should self-notify if symptomatic to nearest Government Hospital or free call "Aptamitra" Helpline 14410. Follow COVID appropriate behavior such as maintain personal hygiene, wear mask covering both nose and mouth, use tissue paper/handkerchief while coughing or sneezing, frequently wash hands with soap and water or use hand sanitizer, maintain social distance and avoid attending mass social gatherings etc.,

Help us to Help you ←------Stay Home, Be Safe
Let us fight COVID-19 together

All the Guidelines and Advisories are available at State Health and Family Welfare Department Website:

https://karunadu.karnataka.gov.in/hfw/kannada/Pages/covid-19.aspx

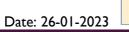
Govt. of Karnataka Official COVID-19 Information Website:

http://covid19.karnataka.gov.in

Date: 26-01-2023

COVID-19 Vaccination Program Information:

| | District wise COVID-19 vaccination coverage | | | | | | | | | | | | | | | | | | | | |
|--------|---|----------|--------------|--------------------|----------|--------------|--------------------|----------|----------------------|----------|---------------------|-----------|----------------------|-------------|--------------|-----------------------------|-----------------------------|----------|----------|-----------------|-----------------------------|
| | | | | | Cı | umulat | ive till | 26.01. | 2023, 3: | 30 PM | (Source | : Distric | t wise co | overage | in CoWI | N Portal) | | | | | |
| | District | Achievem | ent Health C | are Worker | Achieven | ent Front Li | ine Worker | | ent of 12-14 ears | | ent of 15-17 ars | | ent of 18-44 ears | Achievement | of 45+ years | Achievement of 18+ years | Achievement of 60+ years | | Total Ac | chievement | |
| il.No. | | 1st Dose | 2nd Dose | Precaution Dose | 1st Dose | 2nd Dose | Precaution Dose | 1st Dose | 2nd Dose | 1st Dose | 2nd Dose | 1st Dose | 2nd Dose | 1st Dose | 2nd Dose | Precaution Dose | Precaution Dose | 1st Dose | 2nd Dose | Precaution Dose | Total Doses Administered |
| 1 | BBMP | 210427 | 207273 | 99243 | 382047 | 373656 | 145640 | 297365 | 254285 | 361800 | 355548 | 5757928 | 5669694 | 2678288 | 2644605 | 819538 | 400895 | 9687855 | 9505061 | 1465316 | 20658232 |
| 2 | Belagavi | 44528 | 44845 | 38274 | 69155 | 69211 | 56443 | 188091 | 177662 | 232788 | 227715 | 2093192 | 2142017 | 1438677 | 1477827 | 401550 | 291785 | 4066431 | 4139277 | 788052 | 8993760 |
| 3 | Mysore | 40381 | 40874 | 27060 | 36041 | 36590 | 21707 | 109409 | 108266 | 135337 | 134856 | 1389077 | 1409299 | 1035492 | 1055914 | 502489 | 215991 | 2745737 | 2785799 | 767247 | 6298783 |
| 4 | Bellary | 22180 | 22595 | 20095 | 21523 | 21522 | 14604 | 126598 | 119997 | 157175 | 151475 | 1304787 | 1325033 | 749157 | 770480 | 389607 | 141193 | 2381420 | 2411102 | 565499 | 5358021 |
| 5 | Tumkur | 22971 | 23067 | 19891 | 20665 | 21968 | 14526 | 90168 | 81739 | 100678 | 97030 | 1077446 | 1078697 | 914895 | 928052 | 181492 | 112924 | 2226823 | 2230553 | 328833 | 4786209 |
| 6 | Kalaburgi | 23725 | 24006 | 14139 | 25976 | 26076 | 17260 | 120383 | 105082 | 151095 | 129129 | 1159427 | 1183466 | 658577 | 685783 | 142383 | 76534 | 2139183 | 2153542 | 250316 | 4543041 |
| 7 | Vijayapura | 16706 | 16990 | 12592 | 27565 | 27573 | 23879 | 100525 | 98473 | 118089 | 106921 | 1036525 | 1015730 | 640353 | 645067 | 247977 | 123859 | 1939763 | 1910754 | 408307 | 4258824 |
| 8 | Dakshina Kannada | 50265 | 48856 | 30145 | 14149 | 14561 | 12244 | 71765 | 67971 | 96008 | 95110 | 946291 | 955022 | 707639 | 712616 | 109408 | 88799 | 1886117 | 1894136 | 240596 | 4020849 |
| 9 | Dharwad | 22160 | 22257 | 19789 | 18317 | 18850 | 20051 | 74375 | 64792 | 84028 | 79585 | 902915 | 908178 | 567531 | 582825 | 184475 | 93708 | 1669326 | 1676487 | 318023 | 3663836 |
| 10 | Hassan | 17500 | 17788 | 14346 | 18297 | 18898 | 13907 | 51464 | 49004 | 60606 | 58172 | 734294 | 741551 | 610336 | 623317 | 235049 | 186007 | 1492497 | 1508730 | 449309 | 3450536 |
| 11 | Mandya | 15343 | 15590 | 14145 | 14442 | 15038 | 13654 | 54427 | 51484 | 60344 | 59909 | 691620 | 715256 | 633304 | 653054 | 253939 | 187785 | 1469480 | 1510331 | 469523 | 3449334 |
| 12 | Bagalkot | 18111 | 18316 | 13587 | 26215 | 26182 | 13747 | 81910 | 71988 | 93032 | 88739 | 841039 | 836294 | 538108 | 543720 | 121276 | 88486 | 1598415 | 1585239 | 237096 | 3420750 |
| 13 | Raichur | 14963 | 15297 | 13441 | 11493 | 11951 | 12233 | 86775 | 82066 | 82595 | 81068 | 874082 | 882276 | 465392 | 475530 | 205458 | 78138 | 1535300 | 1548188 | 309270 | 3392758 |
| 14 | Bangalore Urban | 35048 | 34250 | 20881 | 28907 | 30719 | 29071 | 56462 | 50752 | 62367 | 61606 | 950068 | 930770 | 388633 | 377848 | 220795 | 65787 | 1521485 | 1485945 | 336534 | 3343964 |
| 15 | Chitradurga | 13632 | 14283 | 14923 | 30005 | 29676 | 33438 | 60740 | 54835 | 75407 | 73273 | 701014 | 706855 | 541259 | 549479 | 163804 | 133768 | 1422057 | 1428401 | 345933 | 3196391 |
| 16 | Shimoga | 23171 | 22797 | 14030 | 18197 | 18050 | 9655 | 58274 | 49861 | 72266 | 70058 | 735959 | 731237 | 555678 | 562811 | 155969 | 79433 | 1463545 | 1454814 | 259087 | 3177446 |
| 17 | Bidar | 13603 | 13864 | 11665 | 22583 | 22947 | 16950 | 73134 | 67095 | 87232 | 85273 | 739611 | 764220 | 487459 | 510297 | 114573 | 78966 | 1423622 | 1463696 | 222154 | 3109472 |
| 18 | Davanagere | 15958 | 15943 | 11726 | 15943 | 16327 | 8398 | 54102 | 53396 | 79823 | 79130 | 697370 | 705312 | 519616 | 532547 | 194977 | 102539 | 1382812 | 1402655 | 317640 | 3103107 |
| 19 | Kolar | 14830 | 15157 | 13856 | 17451 | 18127 | 19208 | 55059 | 51969 | 76043 | 72652 | 721652 | 749960 | 452187 | 470926 | 199584 | 130138 | 1337222 | 1378791 | 362786 | 3078799 |
| 20 | Haveri | 9738 | 9896 | 8810 | 9053 | 9505 | 8473 | 59515 | 59135 | 76739 | 73329 | 727792 | 730008 | 460339 | 471159 | 128166 | 77262 | 1343176 | 1353032 | 222711 | 2918919 |
| 21 | Koppal | 10231 | 10363 | 11131 | 12269 | 12634 | 12545 | 67181 | 66478 | 84049 | 82476 | 626490 | 621290 | 355386 | 366622 | 212731 | 90111 | 1155606 | 1159863 | 326518 | 2641987 |
| 22 | Uttar Kannada | 15452 | 15548 | 13472 | 11067 | 11394 | 9324 | 44645 | 44058 | 57304 | 56262 | 575209 | 578257 | 472857 | 482337 | 129748 | 95508 | 1176534 | 1187856 | 248052 | 2612442 |
| 23 | Chikkaballapur | 9716 | 9921 | 9097 | 10770 | 11066 | 8867 | 44788 | 43144 | 59063 | 58221 | 546833 | 546735 | 417648 | 425493 | 198699 | 94906 | 1088818 | 1094580 | 311569 | 2494967 |
| 24 | Udupi | 24295 | 24329 | 18953 | 7315 | 7576 | 6900 | 35901 | 35876 | 49362 | 48963 | 510644 | 506872 | 463470 | 463248 | 141055 | 147617 | 1090987 | 1086864 | 314525 | 2492376 |
| 25 | Yadgir | 6255 | 6430 | 6433 | 17768 | 17815 | 12790 | 63198 | 52338 | 63322 | 58143 | 529619 | 547824 | 290155 | 306071 | 183767 | 59823 | 970317 | 988621 | 262813 | 2221751 |
| 26 | Bangalore Rural | 11354 | 11621 | 10350 | 17599 | 18586 | 16246 | 39917 | 37790 | 41386 | 40052 | 513140 | 553134 | 297393 | 298142 | 157190 | 52546 | 920789 | 959325 | 236332 | 2116446 |
| 27 | Ramanagara | 9262 | 9592 | 9103 | 12907 | 13420 | 13467 | 34080 | 31281 | 40087 | 38895 | 450479 | 463081 | 357904 | 365721 | 139594 | 120819 | 904719 | 921990 | 282983 | 2109692 |
| 28 | Chikamagalur | 10132 | 10317 | 8528 | 7874 | 8249 | 4944 | 33889 | 33572 | 42414 | 42260 | 423076 | 435182 | 379086 | 383987 | 129810 | 76016 | 896471 | 913567 | 219298 | 2029336 |
| 29 | Gadag | 10371 | 10525 | 9183 | 8980 | 9233 | 7032 | 41930 | 38755 | 59185 | 57720 | 487414 | 480946 | 313457 | 317795 | 85430 | 61968 | 921337 | 914974 | 163613 | 1999924 |
| 30 | Chamarajanagar | 7992 | 8112 | 7180 | 7017 | 7222 | 6463 | 30428 | 28833 | 32327 | 31756 | 427974 | 419886 | 351596 | 357688 | 114351 | 92929 | 857334 | 853497 | 220923 | 1931754 |
| 31 | Kodagu | 6341 | 6355 | 5785 | 4802 | 4893 | 4383 | 18509 | 18332 | 24323 | 23410 | 221083 | 229397 | 180332 | 182817 | 66248 | 41626 | 455390 | 465204 | 118042 | 1038636 |
| | Total | 766641 | 767057 | 541853 | 946392 | 949515 | 608049 | 2325007 | 2150309 | 2816274 | 2718736 | 29394050 | 29563479 | 18922204 | 19223778 | 6531132 | 3687866 | 55170568 | 55372874 | 11368900 | 121912342 |







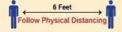


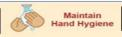


| | Districtwise Abstract of COVID-19 | | | | | | | | | | |
|-----------|-----------------------------------|----------------------|--------------------|-----------------------|---------------------|--------------------------|--|--------------------------|--------------------------------|--|--|
| SI. No | District Name | Today's Positives | Total Positives | Today's Discharges | Total Discharges | Total Active Cases | Today's Reported Covid Deaths | Total Covid Deaths | Death due to Non-Covid reasons | | |
| 1 | Bagalakote | 0 | 41209 | 0 | 40840 | 0 | 0 | 369 | 0 | | |
| 2 | Ballari | 0 | 117395 | 0 | 115605 | 1 | 0 | 1787 | 2 | | |
| 3 | Belagavi | 0 | 101831 | 0 | 100823 | 0 | 0 | 1006 | 2 | | |
| 4 | Bengaluru Rural | 1 | 80384 | 0 | 79466 | 6 | 0 | 912 | 0 | | |
| 5 | Bengaluru urban | 10 | 1877379 | 3 | 1860248 | 140 | 0 | 16990 | 1 | | |
| 6 | Bidar | 0 | 30056 | 0 | 29631 | 1 | 0 | 420 | 4 | | |
| 7 | Chamarajanagara | 0 | 44381 | 0 | 43842 | 0 | 0 | 528 | 11 | | |
| 8 | Chikkaballapura | 0 | 56175 | 0 | 55710 | 2 | 0 | 462 | 1 | | |
| 9 | Chikkamagaluru | 0 | 58084 | 0 | 57676 | 1 | 0 | 407 | 0 | | |
| 10 | Chitradurga | 0 | 46601 | 0 | 46359 | 0 | 0 | 242 | 0 | | |
| 11 | Dakshina Kannada | 0 | 137195 | 0 | 135332 | 1 | 0 | 1852 | 10 | | |
| 12 | Davanagere | re 1 58179 (| | 0 | 57550 | 1 | 0 | 628 | 0 | | |
| 13 | Dharwada | 0 | 86394 | 0 | 84977 | 1 | 0 | 1409 | 7 | | |
| 14 | Gadag | 0 | 30698 | 0 | 30359 | 0 | 0 | 339 | 0 | | |
| 15 | Hassana | 0 | 145831 | 1 | 144518 | 2 | 0 | 1309 | 2 | | |
| 16 | Haveri | 0 | 27228 | 0 | 26554 | 0 | 0 | 674 | 0 | | |
| 17 | Kalaburagi | 0 | 77653 | 0 | 76762 | 0 | 0 | 891 | 0 | | |
| 18 | Kodagu | 0 | 50868 | 1 | 50511 | 2 | 0 | 354 | 1 | | |
| 19 | Kolara | 3 | 64219 | 0 | 63548 | 4 | 0 | 667 | 0 | | |
| 20 | Koppala | 0 | 41591 | 0 | 41045 | 1 | 0 | 545 | 0 | | |
| 21 | Mandya | 0 | 102453 | 0 | 101741 | 0 | 0 | 712 | 0 | | |
| 22 | Mysuru | 0 | 233996 | 2 | 231421 | 2 | 0 | 2573 | 0 | | |
| 23 | Raichuru | 0 | 46326 | 0 | 45956 | 1 | 0 | 369 | 0 | | |
| 24 | Ramanagara | 0 | 31326 | 0 | 30977 | 0 | 0 | 349 | 0 | | |
| 25 | Shivamogga | 3 | 84674 | 0 | 83521 | 7 | 0 | 1145 | 1 | | |
| 26 | Tumakuru | 0 | 160877 | 0 | 159654 | 0 | 0 | 1223 | 0 | | |
| 27 | Udupi | 0 | 96457 | 0 | 95906 | 1 | 0 | 550 | 0 | | |
| 28 | Uttara Kannada | 0 | 72042 | 0 | 71223 | 0 | 0 | 819 | 0 | | |
| 29 | Vijayapura | 0 | 41233 | 0 | 40710 | 1 | 0 | 522 | 0 | | |
| 30 | Yadagiri | 0 | 30025 | 0 | 29814 | 0 | 0 | 211 | 0 | | |
| 31 | Others* | 0 | 36 | 0 | 33 | 0 | 0 | 3 | 0 | | |
| | Total | 18 | 4072796 | 7 | 4032312 | 175 | 0 | 40267 | 42 | | |











Annexure – I

| | Today's Discharges | | | | | | | | | |
|-------|--------------------|-------|-------------------------|--|--|--|--|--|--|--|
| SI.No | District Name | Total | Patient Number* | | | | | | | |
| 1 | Bagalakote | 0 | 0 | | | | | | | |
| 2 | Ballari | 0 | 0 | | | | | | | |
| 3 | Belagavi | 0 | 0 | | | | | | | |
| 4 | Bengaluru Rural | 0 | 0 | | | | | | | |
| 5 | Bengaluru Urban | 3 | 4129030 4129036 4129039 | | | | | | | |
| 6 | Bidar | 0 | 0 | | | | | | | |
| 7 | Chamarajanagara | 0 | 0 | | | | | | | |
| 8 | Chikkaballapura | 0 | 0 | | | | | | | |
| 9 | Chikkamagaluru | 0 | 0 | | | | | | | |
| 10 | Chitradurga | 0 | 0 | | | | | | | |
| 11 | DakshinaKannada | 0 | 0 | | | | | | | |
| 12 | Davanagere | 0 | 0 | | | | | | | |
| 13 | Dharwada | 0 | 0 | | | | | | | |
| 14 | Gadag | 0 | 0 | | | | | | | |
| 15 | Hassana | 1 | 4129048 | | | | | | | |
| 16 | Haveri | 0 | 0 | | | | | | | |
| 17 | Kalaburagi | 0 | 0 | | | | | | | |
| 18 | Kodagu | 1 | 4129019 | | | | | | | |
| 19 | Kolara | 0 | 0 | | | | | | | |
| 20 | Koppala | 0 | 0 | | | | | | | |
| 21 | Mandya | 0 | 0 | | | | | | | |
| 22 | Mysuru | 2 | 4129052 4129053 | | | | | | | |
| 23 | Raichuru | 0 | 0 | | | | | | | |
| 24 | Ramanagara | 0 | 0 | | | | | | | |
| 25 | Shivamogga | 0 | 0 | | | | | | | |
| 26 | Tumakuru | 0 | 0 | | | | | | | |
| 27 | Udupi | 0 | 0 | | | | | | | |
| 28 | Uttara Kannada | 0 | 0 | | | | | | | |
| 29 | Vijayapura | 0 | 0 | | | | | | | |
| 30 | Yadagiri | 0 | 0 | | | | | | | |
| | Total | 7 | | | | | | | | |

^{*} Patient numbers are State P Code

Annexure – 2

No COVID-19 Death reported today.

